

European Survey of Enterprises on New and Emerging Risks (ESENER)

Universal access to Occupational Health Society of Occupational Medicine

Ioannis Anyfantis (Project Manager),

Prevention and Research Unit

European Agency for Safety and Health at Work (EU-OSHA)

anyfantis@osha.europa.eu

European Agency for Safety and Health at Work



21 September 2021



Content

- European Agency for Safety and Health at Work (EU-OSHA)
- 2. ESENER 2019 methodology
- 3. Main findings
- 4. Resources and outlook





1. EU-OSHA - Who we are www.osha.europa.eu

The European Union body responsible for the collection, analysis and dissemination of relevant information to serve the needs of those involved in safety and health at work.

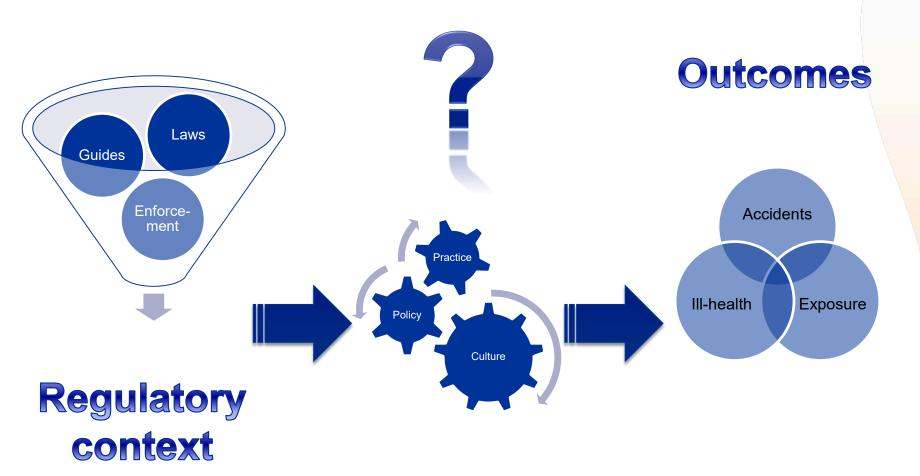
- One of 40 EU agencies
- Governed by European law
- Mostly financed from the general EU budget
- Independent in the execution of its mission/tasks
- A tripartite network organisation, closely linked to EU actors and national networks through the <u>national focal points</u>
- Legislation inspection. NO





ESENER – a bit of history

What can an enterprise survey tell us?







2. ESENER: some changes in 2014...

Greater geographical coverage	ESENER-1 (2009)	ESENER-2 (2014)		
Countries	Total of 31: EU-28 + Turkey, Norway, Switzerland	Total of 36: ESENER-1 + Albania, Iceland, North Macedonia, Montenegro and Serbia		
Establishments surveyed	30,000	49,320		
National versions of questionnaire Adapted for language and national OSH terminology	41	47		
Increased proportion of workplaces covered	ESENER-1	ESENER-2		
Smallest business size	10 workers	5 workers Micro		
Sector	All, including public, except agriculture and fishing	All, including public and agriculture and fishing		
European Agency		All		



ENE

sectors

2. ESENER-3 (2019) Methodology: sample size

Country	Interviews for ESENER-3		
Austria	1,503		
Belgium	1,506		
Bulgaria	755		
Croatia	740		
Cyprus	757		
Czech Republic	1,552		
Denmark	1,513		
Estonia	758		
Finland	1,505		
France	2,251		
Germany	2,264		
Greece	1,501		
Hungary	1,504		
Iceland	753		
Ireland	750 + 1250		
Italy	2,251		
Latvia	756		

Country	Interviews for ESENER-3		
Lithuania	754		
Luxembourg	773		
North Macedonia	752		
Malta	453		
Netherlands	1,521		
Norway	1,501 + 450		
Poland	2,250		
Portugal	1,493		
Romania	1,500		
Serbia	751		
Slovakia	756		
Slovenia	767 + 300		
Spain	2,266		
Sweden	1,512		
Switzerland	1,502		
United Kingdom	2,251		
Total	45,420		



Comparability – countries and waves



2. ESENER 2019: the four survey topics

- Health and safety management.
- Management of psychosocial risks.
- Main drivers and barriers
- Worker involvement.





ESENER 2019

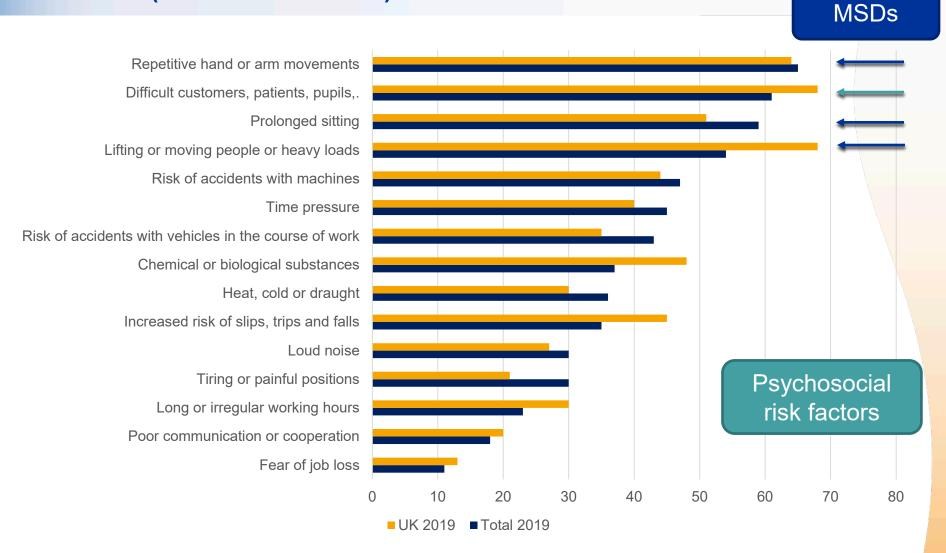
What are the main risk factors affecting workers' safety and health?





3. ESENER 2019 – Risk factors present in the establishment,



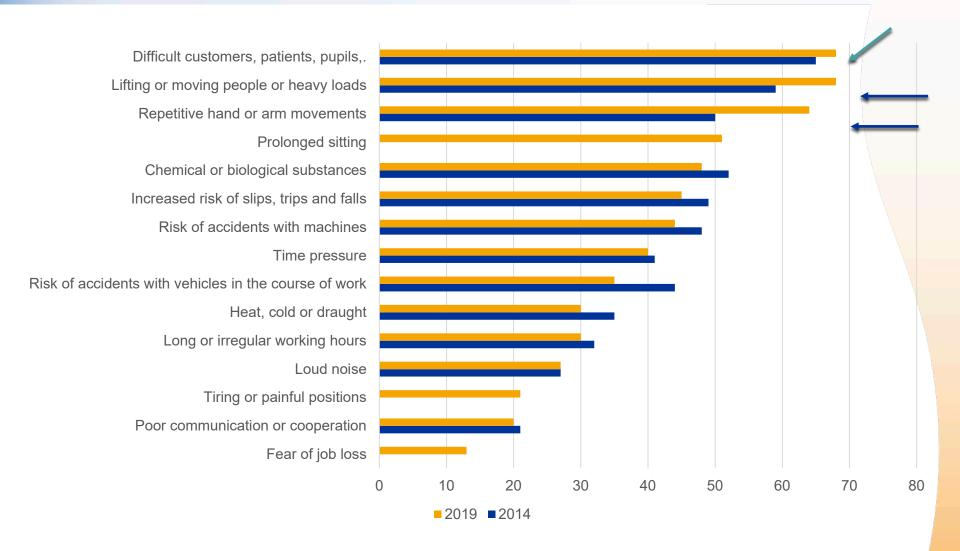




Base: all establishments.



3. ESENER 2019 – Risk factors present in the establishment 2014-2019 (% establishments, United Kingdom)

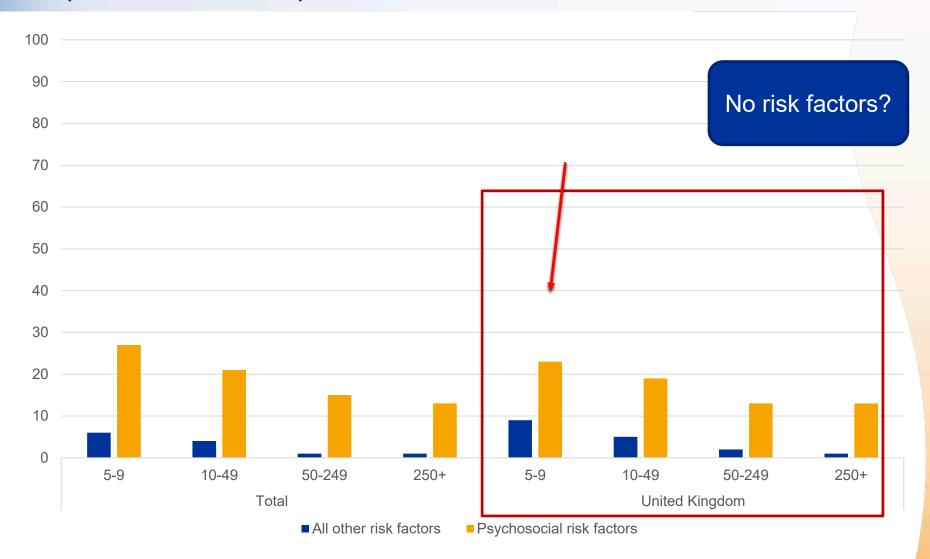




Base: all establishments in the United Kingdom.

EENER

3. ESENER 2019— Workplaces reporting zero risks, 2019 (% establishments)

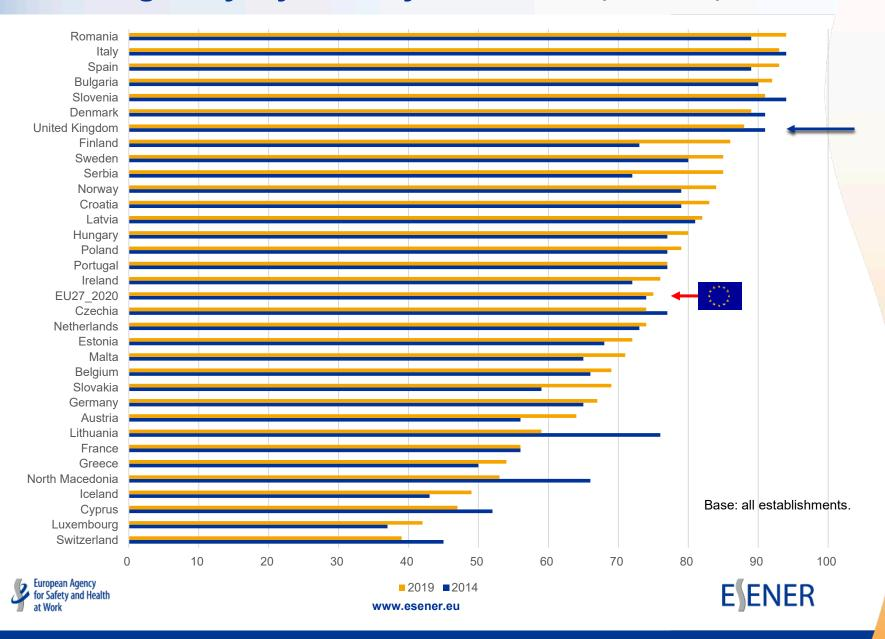




Base: all establishments.



3. ESENER 2019 – Workplace risk assessments carried out regularly, by country, 2014-2019 (% estab.)



3. ESENER 2019 – Health monitoring, 2014-2019 (% estab.)

	Total		United Kingdom	
	2014	2019	2014	2019
Regular medical examinations	63	64	18	23
Record of employees absence due to sickness		85		95
Procedures to support return to work after long-term sickness absence (*)	67	69	97	96

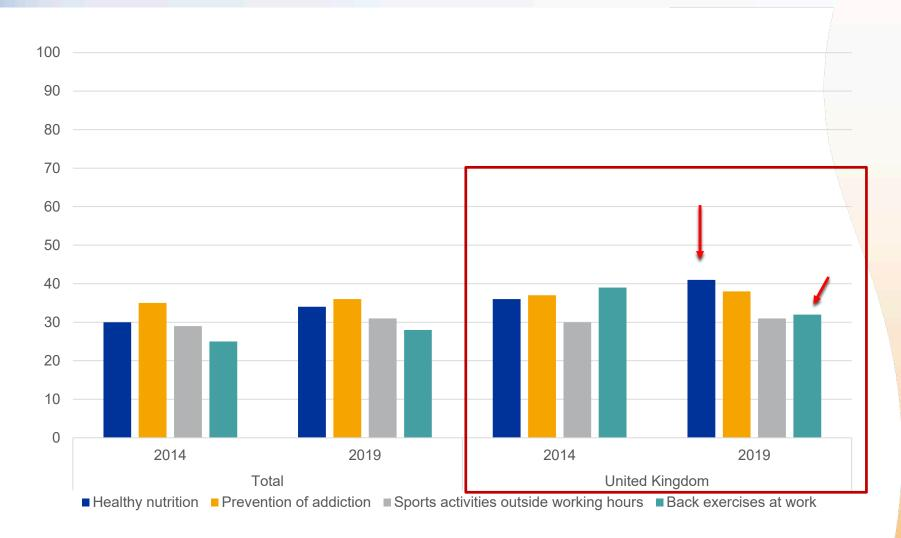
Base: all establishments.

(*) only asked to those employing at least 50 people.





3. ESENER 2019 – Workplace health promotion measures, 2014-2019 (% estab.)

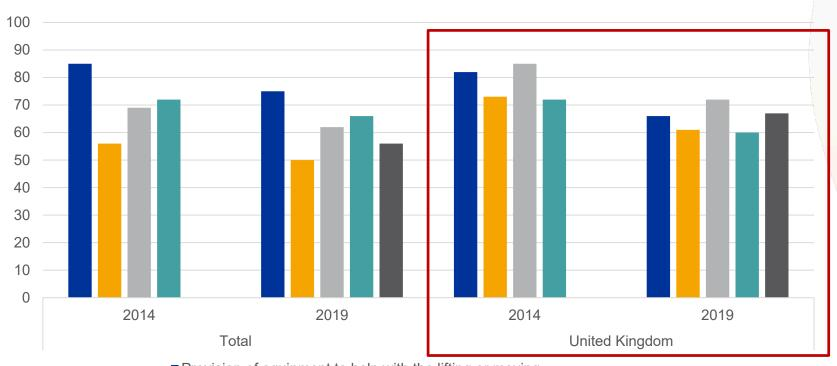


Base: all establishments.





3. ESENER 2019 – Measures to foster sustainable working lives, 2014-2019 (% estab.)



- Provision of equipment to help with the lifting or moving
- Rotation of tasks to reduce repetitive movements
- Encouraging regular breaks for people in uncomfortable working positions
- Provision of ergonomic equipment
- Possibility for people with health problems to reduce working hours

Base: some items filtered depending on whether risk factor was reported to be present.





4. ESENER Resources www.esener.eu

Publications

- Descriptive overview reports (English)
- Summary of main findings (25 languages)
- In-depth secondary analysis reports (English)

Methodology

- Background information, including technical reports.
- Master and national questionnaires
- https://oshwiki.eu/wiki/ESENER 2019 Methodology

Data

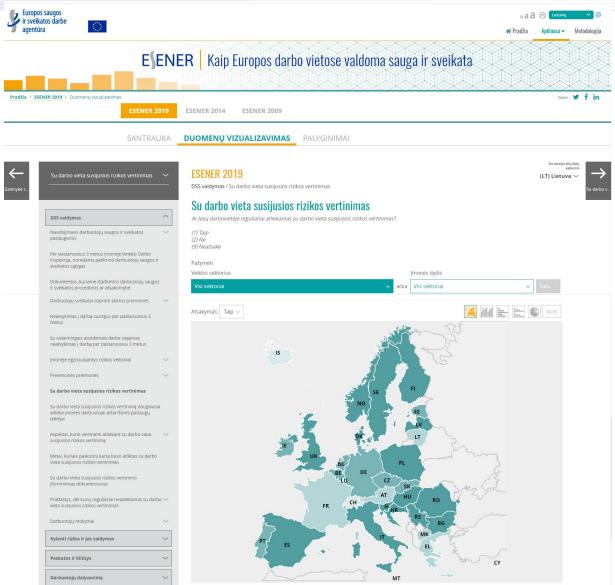
- <u>'Mapping tool'</u> showing results by country, size and sector
- Access to full micro-data for non-commercial use
 - UK Data Archive
 - GESIS (Leibniz Institute for the Social Sciences)







ESENER Data Visualisation Tool





EENER

4. ESENER – Outlook (1)

Established monitoring tool:

 Survey to be repeated in five year cycles: 2009-2014-2019 and beyond?

EU level

European Commission – expectations

National level

- National sample boosts: Ireland, Norway, Slovenia, Spain, the United Kingdom.
- Ad-hoc questions
- Switzerland: all three waves.

Feeds into other EU-OSHA activities

Cooperation

- Data requests: INSST, Austrian Institute of Economic Research, BAuA, Health Promotion Switzerland
- Survey questions: BAuA, Swedish Agency for Work Environment Expertise, KOSHA.





4. ESENER – Outlook (2) COVID-19

2020 – prelim results end 2021

- Psychosocial risk management
 - Qualitative study, face-to-face interviews in MSEs.
 - ESENER 2019 respondents in 6 countries: DE, DK, ES, HR, NL, PL.
- Overview report: (1) legislation and (2) worker representation
 - Analysis of ESENER 2019 + interviews.
- Human health and social work
 - Sectoral quantitative analysis + interviews.

2021-2023

- Education prelim results June 2022.
- Accommodation and food service activities prelim results end 2022.
- Ex-post evaluation ESENER 2019 prelim results end 2022.

Dissemination





ESENER 2019

Thanks!

www.esener.eu



